A Scoring Approach for the Assessment of Study Skills and Learning Styles

Aytaç Göğüş and Gürdal Ertek

Abstract—This paper presents the application of a scoring method and algorithm, adapted from the domain of financial risk management, for the computer-based assessment of study skills and learning styles of university students. The goal is to provide a single score that summarizes the overall intensity of a student's study skills and, in effect, develop a deeper understanding of the relation between learning styles and study skills. The dimensionality reduction obtained through the also scoring algorithm enables comparing the single-dimensional study skill scores of students for various learning styles. The algorithm computes a weight for each study skill to measure its linear contribution to the overall study skill score, also providing a natural ranking of various study skills with respect to impact on total score. Statistical tests have been conducted to measure the differences in scores for various styles in Kolb's four-region and nine-region models. The results suggest that students with different learning styles can have statistically significant differences in their overall study skill scores. The primary contribution of the study is illustrating how a scoring approach, based on unsupervised machine learning, can enable a deep understanding of learning styles and development of educational strategies.

Index Terms—Unsupervised learning, learning linear models, education, data analytics, data mining.

I. INTRODUCTION

Education researchers have been interested in identifying the factors that affect college retention and dropout, including factors such as student motivation, self-concept, learning styles, and study skills [1]-[3].

Study skills describe the student's ability in acquiring, recording, and using information and ideas [4]. Study skills include many tasks and psychological variables such as time management, students' information processing skills, setting appropriate goals, selecting appropriate study environment, applying suitable note-taking strategies, concentrating, selecting principal ideas, self-testing, organization, and managing anxiety [5], [6]. Study skills have been shown in the literature to contribute to the prediction of students' academic performances [6]-[8].

Learning styles refer to individual approaches or preferences used while receiving, processing, organizing and using information. They are drawn from the speculations based on behavior observation and personal statements through a variety of learning style inventories (for example, [9]-[11]. [12] indicate that 71 learning style models are identified in the previous studies and the most influential learning style model is Kolb's model [10].

Awareness of study skills and learning styles and the use of suitable strategies can affect student success. Study skills and learning styles are influenced by several social-cognitive factors and are correlated with both intrinsic and extrinsic motivation orientations [8]. Considerable empirical evidence shows that lack of study skills influence academic performance negatively and influence the dropouts from higher education (for example, [5], [6]). From an instructional design perspective, educators realize that knowing the students' learning characteristics gives them many options for engaging in the learning process. Therefore, universities have attempted to design instructions to accommodate students' preferences in acquiring knowledge, enhancing learning, facilitating maturation, and maximizing success [13]. [14] emphasizes that knowing students is an important goal for academic institutions:

"Fundamental to the ability to transform the academy is the wisdom and humility to know students, their motivations, their goals, and their learning styles. Institutions cannot merely assume they know their students through the collective experience of faculty and administrators. They must create a culture of evidence." ([14], p.13).

Furthermore, by adapting the perspective of Student Approaches to Learning (SAL) [15], it is possible to bring about more desirable approaches to studying in university students, by using appropriate course design, appropriate teaching methods, and appropriate forms of assessment [16]-[19]. Therefore, some universities offer courses on developing effective study skills for students and offer faculty training on instructional design, development, and evaluation related to students' learning styles.

This paper focuses on how learning styles may be associated with study skills, by building upon two earlier lines of research:

In the first line of earlier research [20], effects of attributes on the learning styles were investigated through machine learning, for both four-region and nine-region learning styles. For four-region model, the attributes with the highest impact on learning were found to be Planning, GPA, Program (Faculty), Sleep, and Course Schedule, respectively. For nine-region model, the attributes with the highest impact on learning were found to be Activity, Planning, GPA, Study Hours, and Gender, respectively.

In the second line of earlier research [21], which is the predecessor to the current research, a measurement tool based on statistical scoring was developed to investigate the study skills. The most significant study skills which are also presented in this paper were identified.

The current study investigates whether study skills, which are summarized in a single universal score that measures how

Manuscript received April 15, 2020; revised July 7, 2020.

A. Göğüş is with Faculty of Education, Istanbul Okan University, Istanbul, Turkey (e-mail: aytac.gogus@okan.edu.tr).

G. Ertek is with Faculty of Business and Economics, United Arab Emirates University, Al Ain, U.A.E. (e-mail: gurdal@uaeu.ac.ae).

hard a student works, can be used to expand our understanding of and compare between different learning styles. To this end, the study skill scores are analyzed in association with learning styles, through visual analysis and statistical hypothesis testing.

II. THEORETICAL BACKGROUND

A. Kolb's Learning Style Inventory

This study adapts the Learning Style Inventory (LSI), which is based on Kolb's theory of experiential learning regarding the various approaches learners choose for perceiving and processing information. The LSI is frequently used as a predictive tool (for example, [22]-[24]). Some researchers have suggested that learning styles are related to culture [25], [26], are discipline specific [27], [28] and differ with respect to various other attributes [29]. In a local context, [30] examine the use of LSI in relation to the Turkish culture.

The study presented in the current paper uses both Kolb' four-region learning styles (Converger, Accommodator, Assimilator, and Diverger) and Kolb's nine-region learning styles [31] (Converger, Accommodator, Assimilator, Diverger, Northerner, Easterner, Southerner, Westerner, and Balancing) to compare and identify the differences in scores of study skills. Kolb's nine-region learning styles are described [10], [12] as follows:

- Convergers: problem-solvers and decision-makers.
- Assimilators: inductive reasoners and theory creators.
- Accommodators: concrete, active, hands-on, practical people, leaders, and risk takers.
- **Divergers:** people good at brainstorming, imagining implications, and working in groups.
- **Northerners:** emotional, having deep involvement for reflection, but having difficulty in conceptualizing, making meaning of experience, and organized actions.
- **Easterners:** have a capacity for deep reflection informed by the ability to be both feeling oriented and conceptual, but having difficulty in putting plans into action.
- **Southerners:** mechanical and have highly developed conceptual and analytic capabilities informed both by reflection and action.
- Westerners: intuitive and have highly developed action skills informed both by conceptual analysis and intuitive experience without thinking on concrete experience.
- **Balancing:** have adaptively flexible skills, and have balanced learning profiles in both dimensions of the LSI.

B. Scoring

Scoring refers to representing particular а attribute/dimension of an entity (ex: study skills of a student, creditworthiness of a customer) with an ordinal -and preferably nominal- value. Scoring approach is adapted in practically in every domain of sciences and life, due to the simple yet powerful idea it actualizes: Reducing multi-dimensional data about an entity to a single score, that enables comparison with other entities in the group. Examples of scoring include credit scoring in finance [32], ranking of webpages in Internet search results [33], identifying genes from microarrays in bioinformatics [34], and assigning social credit values to citizens [35].

By identifying the need for scientific quantitative

approaches for calculating risk scores using survey data, [36] develops a general unsupervised machine learning methodology and an algorithm to determine the weights for the questions of a given survey in the scoring process. The algorithm in [36] is based on successive application of linear regression and, updates weights and scores at every iteration. While [36] applies the developed algorithm in the domain of finance for the scoring of a person's propensity to take financial risk, the algorithm is very generic and can be transferred and applied to other domains. The problem of appropriately combining the values for different questions in a survey into an overall metric is also encountered in education sciences. To this end, the methodology and scoring algorithm of [36] is applied for the scoring of study skills of university students, as in [20].

III. METHODOLOGY

This paper investigates the following fundamental research question: "Is there a significant relationship between students' learning styles and overall study skills?" For answering this question, the mentioned scoring methodology and algorithm of [36], which was initially applied in the domain of risk management, is adapted, similar to that of [20]: Firstly, a single-dimensional score value is computed to summarize the overall intensity of a student's study skills. Secondly, the algorithm results are interpreted to understand which study skills are essential in determining the overall study skill score. Thirdly and finally, the study skill scores for various learning styles are visually represented and are compared through formal statistical tests, to answer the primary research question of whether there is a significant relationship between learning styles and overall study skills. While the process is described in this section, the detailed process is provided in Fig. 1 as a flowchart.

A. Participants and Data Collection

The survey was conducted at a metroplolian international university in Turkey. The university has 3500 students, and the survey was conducted with 418 undergraduate student, 43% being women (n=181) and 57% being (n=237) men. The students' area of the study include two main domains, engineering (n=260) and social studies (n=158). The survey was conducted through e-mail, consisting of three sections: 14 questions on background information, 12 questions on learning style inventory [37], [10], and 50 questions on learning and study skills. The application of each survey took around 30 minutes. The 12 questions were the Learning Styles Inventory (LSI-2) [10]. The version of the LSI-2 used was the adaptation of [37] into the Turkish language, which was shown in earlier literature to be a reliable and valid instrument, with a Cronbach alpha in the range $0.73 \le \alpha \le 0.88$ [37].

The 50 questions on learning and study skills, namely, perception attributes, on a scale ranging from 1 (never) to 5 (always), express how frequently the student applies each study skill. Considering reliability, the internal consistency of the total scale was $\alpha \le 0.83$. Deletion of individual items do not result in a drop in alpha below $\alpha \le 0.81$, indicating that all items contribute relatively equally to the consistency of the scale. In order to examine possible factor structure of the

scale, a principal component analysis with varimax rotation and eigenvalue of 1.00 as the criterion, is conducted with no limitation on numbers. According to the results of the pilot study, it is concluded that the scale is a psychometrically sound and a reliable measure, as the Cronbach alpha was found to be $\alpha \le 0.83$.

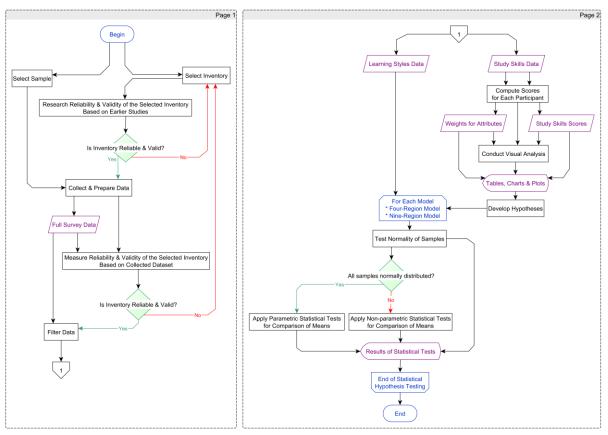


Fig. 1. The flowchart for the research method followed in the study.

B. Kolb's Learning Styles

In the study, The Learning Styles Inventory (LSI-2) [10] is used to examine students' learning style based on the following four sequential elements and their corresponding scores:

- A: concrete experience
- B: reflective observation,
- C: abstract conceptualization and
- **D:** active experimentation

The four quadrants of the learning cycle reflect Kolb's four basic learning style types of Accommodator, Diverger, Assimilator, and Converger are created by dividing the C-A and D-B scores at the fiftieth percentile of the total norm group and plotting them on the Four-Region Learning Style Type Grid [30]. For the current study, the cut-off point for the C-A scale is 0, and the cut-off point for the D-B scale is -1. The Accommodator type is defined by a C-A raw score ≤ 0 and a D-B score >1. The Diverger type is defined by C-A ≤ 0 and D-B \leq -1. The Converger type is defined by C-A ≥ 0 and D-B \geq -1. The Assimilator type is defined by C-A ≥ 0 and D-B \geq -1.

Kolb's four learning styles are also expanded to the nine-regions of the Kolb's learning styles, namely Accommodator, Diverger, Assimilator, Converger, Northerner, Easterner, Southerner, Westerner, and Balancing. These regions are defined by dividing the **C-A** and **D-B** scores at the thirtieth percentile and sixtieth percentile of the total norm group and then plotting them on the Nine-Region

Learning Style Type Grid [31].

C. Scoring

The scoring algorithm takes as input a table that contains the survey data. The I respondents and J questions each respondent answers to form the table with I rows and Jcolumns. The outputs of the scoring algorithm are the following:

1) whether an attribute (a question) should be included in the linear score function

2) weight of each attribute to be included in the score function

3) score of each respondent

The initialization step in the algorithm transforms multiple-choice data into numerical values between 0 and 3. In the collected survey data the numerical values corresponding to choices (a,b,c,d,e) are (0.00, 0.75, 1.50, 2.25, 3.00). One important condition here is that for all the questions, the choices should be ordered in the same way. In our study, the value of 1 is defined as corresponding to the least level of a skill, and the value of 5 corresponding to the highest level.

After the initialization phase, the attribute values are fed into the regression based unsupervised machine learning algorithm of [36]. The algorithm operates iteratively, until scores converge. The stopping criterion is satisfied when the average absolute change in scores in the last few iterations is less than the threshold provided by the analyst. At each iteration of the algorithm, a linear regression model is constructed for each attribute, and the response in the incumbent score vector. Based on the regression, weights for the attributes are updated at the beginning of each iteration.

One characteristic of the algorithm is that it allows change in the direction of signs when the choices for an attribute should take decreasing -rather than increasing-values from the choice of 1 to the final choice of 5. Therefore, the algorithm not only eliminates irrelevant attributes, but also suggests the direction of sign for the weights of the attributes.

D. Statistical Tests

A fundamental issue in statistical hypothesis testing is the selection of appropriate statistical tests. For measuring the statistical significance of hypothesized differences in study skills scores, guidelines are provided in [38]. The first decision to be made is whether a parametric (t-test, ANOVA) or nonparametric test (Mann-Whitney, Kruskal-Wallis) should be applied. t-test and Mann-Whitney are used for the comparison of samples in pairs, whereas ANOVA and Kruskal-Wallis are used for the comparison of several samples at once. When applicable, parametric tests are preferred because of their power, their requirement for smaller sample sizes to draw conclusions with the same degree of confidence. However, t-test and ANOVA apply only when each of the samples to be compared follows Nonparametric normal distribution. test such as Mann-Whitney and Kruskal-Wallis, on the other hand, use the rank data to compute the test statistics, and do not require the data to come from a particular distribution [38].

The decision of whether parametric or non-parametric tests should be applied for the comparison of means is made by testing each sample for normality using Shapiro-Wilk normality test [39]. When the hypothesis of normality is rejected for any of the samples, the non-parametric tests are to be used for comparing samples.

IV. RESULTS

A. Scoring Results

The first two results of the scoring algorithm are firstly the subset of significant attributes with respect to predicting the scores, and secondly the weights of attributes in the regression model. The study skills with the highest weights are (S27, S24, S26, S03, S01), referring to the following study skills:

- (S27) answering questions of the instructor during the class.
- (S24) seeking help from the instructor outside the lecture hours,
- (S26) asking questions during class and actively participating in class,
- (S03) learning by asking questions during class, and
- (S01) learning by listening during the class (Table I).

This is a fundamental insight into what counts in the overall study skills. Six of the 50 questions are assigned a weight of 0 by the algorithm. In the meanwhile, the algorithm removes these six questions from the risk score computations, because they fail to influence the overall scores in a statistically significant way, given the presence of the other 44 attributes, observed in the range (0.29, 1.65). The first 20 attributes in the weight range (1.08, 1.65) can be selected to observe the most preferred study skills and study habits (see Table I).

	TABLE I: S	TYLES WEIGH	HTS FOR THE STUDY SKILLS SURVEY QUESTION, THE 20 ATTRIBUTES WITH THE HIGHEST WEIGHTS
ank	Item	Weight	Perception attributes
	\$27	1.65	I try to answer the questions that teachers ask in class

Rank	Item	Weight	Perception attributes				
1	S27	1.65	I try to answer the questions that teachers ask in class.				
2	S24	1.57	I seek help from teachers outside of class time about the course material that I did not understand.				
3	S26	1.55	I ask questions during the class and try to actively participate into the class.				
4	S03	1.49	earn by asking questions during the class.				
5	S01	1.38	earn by listening during the class.				
6	S34	1.36	By focusing on my study I study efficiently.				
7	S28	1.36	I volunteer to present and participate during the lectures.				
8	S44	1.35	I use materials I learn in one class to better understand the material in a different class.				
9	S22	1.34	I come to class having reviewed the notes from the previous class.				
10	S29	1.29	I attend actively off-class group studies, related to the lecture.				
11	S21	1.25	I generate questions about reading materials.				
12	S41	1.23	I attend the courses regularly.				
13	S02	1.22	I learn by preparing by myself before the class.				
14	S43	1.20	I use the materials I learn in class to understand events in the world outside of the classroom.				
15	S48	1.18	I make a study plan and I try to abide by it.				
16	S42	1.17	I regularly attend labs and discussion/problem solving sessions of the course.				
17	S10	1.14	I learn by teaching to others.				
18	S20	1.13	I underline useful information while reading and take notes from readings.				
19	S31	1.10	I believe that group studies help me in learning by active questioning.				
20	S49	1.08	I do not let my friends distribute my study plans.				

Fig. 2 and Fig. 3 show the distribution of study skill scores according to Kolb's framework: Fig. 2 displays **D-B** values agains C-A values. Each point represents a student participant in the study. Darker colors for the points indicate higher study skill scores. One can observe that certain regions have a higher frequency of darker points. Fig. 3 displays study skill scores (deoted by the colors of the points) with respect to the four-region and nine-region styles of Kolb [31].

In this figure, style StyleLSI refers to Kolb's four-region learning styles and style StyleLSR refers to Kolb's nine-region learning styles. In Fig. 3, jittering is applied to prevent the overlap of the points, which have the same style value combinations. The darker points concentrating in some regions can be seen more clearly, calling for formal statistical hypothesis testing.

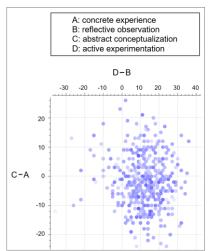


Fig. 2. Distribution of study skill scores according to Kolb's framework.

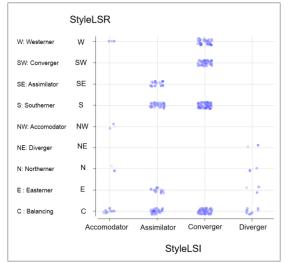


Fig. 3. Distribution of study skill scores depending on partitioning with Kolb's four-region (Style LSI) and nine-region styles (Style LSR).

B. Results of the Statistical Tests

Tables II and III show the results of statistical tests for exploring the differences in mean scores for the various learning styles in Kolb's models. In both four-region and nine-region style classifications, only the learning styles with at least 30 observations are included in the analysis. For example, in the four-region model, Accomodator and Divergers are not included in the analysis, because there are less than 30 observations for these two learning styles. In order to select the most appropriate test for the comparison of means of the different learning styles, initially, normality tests are carried out. Table II shows the results of the Shapiro-Wilk normality tests.

Kolb's Model	Style	Observations	p-value
Kolb's Four-Region	Converger	138	0.1915
Kolb's Four-Region	Assimilator	236	0.3094
Kolb's Nine-Region	Balancing	136	0.1586
Kolb's Nine -Region	Southerner	130	0.7453
Kolb's Nine -Region	Converger	57	0.2752
Kolb's Nine -Region	Westerner	43	0.0713

With respect to the comparison of mean scores (for study skills), firstly, Kolb's four-region model is considered. Because the hypotheses regarding the normality of Converger and Assimilator yield p>0.10, these could not be rejected, suggesting the use of the parametric t-test for the comparison of scores for Converger and Assimilator.

Secondly, Kolb's nine-region model is considered. Because the hypothesis about the normality of Westerner yields p=0.0713<0.10, the hypothesis of this sample being normal can be rejected at a confidence level of 0.10. This implies that, for comparing the means of the scores for each of the styles in Kolb's nine-region model, the nonparametric Mann-Whitney test is to be applied.

Table III shows the results of sample comparison tests, where only the statistically significant test results are presented. The results suggest the following two hypotheses:

• **Hypothesis 1.** Convergers have higher study skill scores (better study skills) than Assimilators (supported at a confidence level of 97%, where the confidence level is calculated as 100×(1-0.03)=97%.

• **Hypothesis 2.** Both Southerners and Westerners have higher study skill scores (better study skills) than Balancing students (supported at a confidence level of 90%, where the confidence level is calculated as $100 \times (1-0.10) = 90\%$).

The two statistically supported hypotheses above suggest that students with various learning styles can indeed differ with respect to their study skill scores. This type of result would not be possible if a scoring approach were not applied. The scoring approach reduces the dimensionality of the problem to a single dimension, enabling statistical comparisons to be carried out and insights to be obtained.

TABLE III: RESULTS OF THE COMPARISON OF MEANS TESTS	
---	--

Test Type	Test	Style Pair	Observed Diff.	Critical Diff	p-value	Avg. Score 1	Avg. Score 2
Parametric	t-Test	Converger vs. Assimilator	—		0.03	47.81	44.45
Nonparametric	Mann-Whitney	Southerner vs. Balancing	15.94	11.61	0.10	47.02	44.69
Nonparametric	Mann-Whitney	Westerner vs. Balancing	35.91	16.56	0.10	50.30	44.69

V. DISCUSSIONS

This paper presents the application of a scoring methodology and algorithm for the representation of study skills and learning styles of university students. The goal is to provide a single score value that summarizes the overall intensity of a student's study skills and focuses on how learning styles may influence study skills. The proposed method computes an overall score that represents the study skills, using a linear weighted summary scheme and suggests that instead of using 50 questions, the researchers can use considerably fewer number of questions in future studies. The method computes the study skill scores conveniently and the results can be used to identify students with varying degrees of study skills, and develop strategies with varying degrees of study skills that aim at improving the quality of education.

When learning styles and study skills are compared, the result of Hypothesis 1 shows that Convergers have higher study skill scores than Assimilators. The most preferably study skills include active learning experiments with hands on activities and interaction with instructors and peers. According to [31], Convergers prefer to experiment with new ideas, simulations, laboratory assignments, and practical applications although the Assimilators prefer reading, lectures, explaining analytic models and abstract concepts. The result of the Hypothesis 1 is in the line with the learning style characteristics discussed in [31].

When the nine-region learning styles and study skills are compared, the result of the Hypothesis 2 shows that both Southerners and Westerners have higher study skill scores than Balancing students. Although most students are at the Balancing style, their study habits and existing study skills fit into the properties of Southerners or Westerners styles because Balancing students have adaptively flexible skills. According to [40], the Southerners reflect on the mechanics of their actions and have highly developed conceptual and analytic capabilities, although the Westerners have highly developed action skills informed both by conceptual analysis and intuitive experience. This comparative result indicates that the study skills cover the learning strengths of these various learning styles.

VI. CONCLUSIONS

The most important contribution of the presented research is proving how a scoring approach can contribute to the higher education sector, by improving the understanding of student study skills and learning styles. At a secondary level of scope and depth, the contributions of the study are: (1) using a scoring algorithm method and technologies in an education research; (2) ranking the importance of study skills in how much they contribute to the overall study skills, and thus improving the understanding of the importance of study skills in the overall picture; (3) showing that students with various learning styles can also be different with respect to study skills scores, with statistical significance.

The preferred learning and study skills in this research indicate that students want to be active learners and want instructors to apply active learning techniques such as collaborating with other student(s), debate, and cooperative/collaborative activities. These findings are consistent with previous studies, which have found that providing opportunities for students to cooperate in peer learning activities during lectures supports the development of their understanding [41] and that students are motivated when activities are undertaken collaboratively [41].

Active learning that allows learners to participate in learning and teaching activities, to take the responsibility for their own learning, and to establish connections between ideas by analyzing, synthesizing, and evaluating, to connect information and concepts to real-world scenarios [42]. In the classroom active learning can be initiated and facilitated through particular instructional techniques, such as exercises for individuals, writing reflections, reviewing others' work, assessing the materials, questions and answers, using the Socratic method, giving immediate feedback, discussions, cooperative groups, developing concept maps, developing comprehensive lists of the concepts, role-playing, group presentations, and games [42]. In addition, peer learning activities during lectures support the development of students' understanding [41]. Active learning has also been linked to higher student motivation and increased confidence with class materials [41].

Furthermore, in earlier literature, active learning has been found to improve student interest in course material, facilitate comprehension and knowledge retention, and allow students to acquire higher levels of learning skills such as synthesizing, comparing/contrasting, and being more independent and a lifelong learner (for example, seeking additional resources, showing less reliance on the instructor, showing more skepticism about research findings reported through the news) [43]. The benefits of active learning in lectures are maximized when tasks are real or reflect how knowledge is used in real life, and when students have opportunities to adopt several roles and reflect on the ideas of others [41], [44]. [45] report barriers of using active learning techniques in instruction such as faculty self-perception, a possible increase in preparation time, the potential difficulty of using active learning in large classes, and a lack of needed materials or equipment and faculty self-concerns, use higher-order thinking, and learn enough content, that faculty members will feel a loss of control, lack necessary skills, or be criticized for teaching in unorthodox ways. Many students prefer opportunities for interaction with instructors and peers, cooperative learning and active engagement in lectures.

VII. FUTURE WORK

The scoring algorithm employed in the current research is an unsupervised machine learning algorithm. Scoring can be through supervised or unsupervised machine learning. In supervised scoring, the algorithm is provided with readily-available scores for observations in a training dataset and is expected to predict the scores for the observations in a test dataset. In unsupervised scoring, the algorithm develops the scores for observations, without any actual scores being given. [46], [47], and [48] illustrate how various other machine learning algorithms can be applied in analyzing data from various domains. One extension to the current research can be applying other machine learning algorithms for a deeper understanding of the collected data.

The field of education research presents a multitude of theories, which can be analyzed further through scoring and other machine learning approaches. To this end, another extension to the current research can be analyzing other theories and models of the field of education research through a scoring approach, and in conjunction with other statistical and machine learning approaches.

Yet another extension to the paper can be using other methods for reducing multi-dimensional data to single-dimensional score. Once such method is Data Envelopment Analysis (DEA) [49], [50], which can be adopted for scoring study skills and other attributes of learners.

CONFLICT OF INTEREST

The authors declare no conflict of interest.

AUTHOR CONTRIBUTIONS

Dr. Aytaç Göğüş collected the data, interpreted the analysis results, and wrote the sections of the paper relating to the theory and practice of educational sciences, as well as analysis results; Dr. Gürdal Ertek developed the methodology for analyzing the data, developed and coded the algorithm, conducted the data analysis, and created the figures and tables; both authors had approved the final version.

REFERENCES

- J. Goldfinch and M. Hughes, "Skills, learning styles and success of first-year undergraduates," *Active Learning in Higher Education*, vol. 8, no. 3, pp. 259–273, 2007.
- [2] N. Marriott and P. Marriott, "Student learning style preferences and undergraduate academic performance at two UK universities," *International Journal of Management Education*, vol. 3, no. 1, pp. 4–13, 2003.
- [3] B. E. Proctor, F. F. Prevatt, K. S. Adams, A. Reaser, and Y. Petscher, "Study skills profiles of normal-achieving and academically-struggling college students," *Journal of College Student Development*, vol. 47, no. 1, pp. 37–51, 2006.
- [4] S. Harvey and A. Goudvis, Strategies That Work: Teaching Comprehension for Understanding and Engagement, Portsmouth, NH: Stenhouse Publishers, 2007.
- [5] J. Coughlan and S. Swift, "Student and tutor perceptions of learning and teaching on a first-year study skills module in a university computing department," *Educational Studies*, vol. 37, no. 5, pp. 529–539, 2011.
- [6] S. A. Nonis and G. I. Hudson "Performance of college students: Impact of study time and study habits," *Journal of Education for Business*, vol. 85, no. 4, pp. 229–238, 2010.
- [7] H. P. Phan, "Cognitive processes in university learning: A developmental framework using structural equation modelling," *British Journal of Educational Psychology*, vol. 81, no. 3, pp. 509–530, 2011.
- [8] M. Prat-Sala and P. Redford, "The interpla between motivation, self-efficacy, and approaches to studying," *British Journal of Educational Psychology*, vol. 80, no. 2, pp. 283–305, 2010.
- [9] E. Mukaddes, "Effects of learning style profile of team on quality of materials developed in collaborative learning processes," *Active Learning in Higher Education*, vol. 10, no. 2, pp. 154–171, 2009.
- [10] D. A. Kolb, Learning-Style Inventory: Self-Scoring Inventory and Interpretation Booklet, Boston, MA: TRG Hay/McBer, 1985.
- [11] C. E. Weinstein, D. R. Palmer, A. C. Shulte, and T. W. Acee. (2016). LASSI User's Manual: Learning and Study Strategies Inventory. [Online]. Available: https://www.hhpublishing.com/LASSImanual.pdf
- [12] C. Manolis, D. J. Burns, R. Assudani, and R. Chinta, "Assessing experiential learning styles: A methodological reconstruction and validation of the Kolb learning style inventory," *Learning and Individual Differences*, vol. 23, pp. 44–52, 2013.
- [13] J. Hartman, P. Moskal, and C. Dziuban, "Preparing the academy of today for the learner of tomorrow," *Educating the Net Generation*, 2005.
- [14] C. Barone, "The new academy," Educating the Net Generation, 2005.
- [15] J. B. Biggs. (1987). Student Approaches to Learning and Studying. [Online]. Available: https://eric.ed.gov/?id=ED308201
- [16] R. K. Chowdhury, "Learning and teaching style assessment for improving project-based learning of engineering students: A case of United Arab Emirates University," *Australasian Journal of Engineering Education*, vol. 20, no. 1, pp. 81–94, 2015.
- [17] A. Göğüş and H. Gunes, "Learning styles and effective learning habits of university students: A case from Turkey," *College Student Journal*, vol. 45, no. 3, pp. 586–601, 2011.
- [18] M. M. Quinn, T. Smith, E. L. Kalmar, and J. M. Burgoon, "What type of learner are your students? Preferred learning styles of undergraduate gross anatomy students according to the index of learning styles questionnaire," *Anatomical Sciences Education*, vol. 11, no. 4, pp. 358–365, 2018.
- [19] J. T. E. Richardson, "Approaches to studying, conceptions of learning and learning styles in higher education," *Learning and Individual Differences*, vol. 21, no. 3, pp. 288–293, 2011.
- [20] A. Göğüş and G. Ertek, "Learning and personal attributes of university students in predicting and classifying the learning styles: Kolb's nine-region versus four-region learning styles," *Procedia-Social and Behavioral Sciences*, vol. 217, pp. 779–789, 2016.
- [21] A. Göğüş and G. Ertek, "Statistical scoring algorithm for learning and study skills," *Procedia-Social and Behavioral Sciences*, vol. 55, pp. 882–886, 2012.
- [22] M. Biabani and S. Izadpanah, "The study of relationship between Kolb's learning styles, gender and learning American slang by Iranian

EFL students," *International Journal of Instruction*, vol. 12, no. 2, pp. 517–538, 2019.

- [23] S. Stoneback, Application of the Kolb Learning Style Inventory and Border's Adaptation of the Model to Trumpet Instruction in the Applied Collegiate Trumpet Studio, 2014
- [24] I. B. N. Sudria, I. W. Redhana, I. Kirna, and D. Aini, "Effect of Kolb's learning styles under inductive guided-inquiry learning on learning outcomes," *International Journal of Instruction*, vol. 11, no. 1, pp. 89–102, 2018.
- [25] S. Joy and D. A. Kolb, "Are there cultural differences in learning style?" *International Journal of Intercultural Relations*, vol. 33, no. 1, pp. 69–85, 2009.
- [26] Y. Yamazaki, "Learning styles and typologies of cultural differences: A theoretical and empirical comparison," *International Journal of Intercultural Relations*, vol. 29, no. 5, pp. 521–548, 2005.
- [27] F. Hill, B. Tomkinson, A. Hiley, and H. Dobson, "Learning style preferences: An examination of differences amongst students with different disciplinary backgrounds," *Innovations in Education and Teaching International*, vol. 53, no. 2, pp. 122–134, 2016.
 [28] C. Jones, C. Reichard, and K. Mokhtari, "Are students' learning styles
- [28] C. Jones, C. Reichard, and K. Mokhtari, "Are students' learning styles discipline specific?" *Community College Journal of Research & Practice*, vol. 27, no. 5, pp. 363–375, 2003.
- [29] D. A. Yousef, "Learning styles preferences of statistics students: A study in the Faculty of Business and Economics at the UAE University," *Quality Assurance in Education*, vol. 24, no. 2, pp. 227–243, 2016.
- [30] E. Gurpinar, H. Bati, and C. Tetik, "Learning styles of medical students change in relation to time," *Advances in Physiology Education*, vol. 35, no. 3, pp. 307–311, 2011.
- [31] A. Y. Kolb and D. A. Kolb, "Learning styles and learning spaces: Enhancing experiential learning in higher education," Academy of Management Learning & Education, vol. 4, no. 2, pp. 193–212, 2005.
- [32] H. A. Abdou and J. Pointon, "Credit scoring, statistical techniques and evaluation criteria: A review of the literature," *Intelligent Systems in Accounting, Finance and Management*, vol. 18, no. 2-3, pp. 59–88, 2011.
- [33] How search works. [Online]. Available: https://www.google.com/search/howsearch/works/algorithms/
- [34] P. J. Park, M. Pagano, and M. Bonetti, "A nonparametric scoring algorithm for identifying informative genes from microarray data," *Biocomputing*, pp. 52–63, 2000.
- [35] F. Liang, V. Das, N. Kostyuk, and M. M. Hussain, "Constructing a data-driven society: China's social credit system as a state surveillance infrastructure," *Policy & Internet*, vol. 10, no. 4, pp. 415–453, 2018.
- [36] G. Ertek, M. Kaya, C. Kefeli, Ö. Onur, and K. Uzer, "Scoring and predicting risk preferences," *Behavior Computing*, pp. 143–163. Springer-Verlag, 2012.
- [37] P. Aşkar and B. Akkoyunlu, "Kolb öğrenme stili envanteri," *Eğitim ve Bilim*, vol. 17, no. 87, 1993.
- [38] W. J. Conover, *Practical Nonparametric Statistics*, New York: John Wiley and Sons Inc., 1980.
- [39] S. S. Shapiro and M. B. Wilk, "An analysis of variance test for normality (complete samples)," *Biometrika*, vol. 52, no. 3/4, pp. 591–611, 1965.
- [40] D. E. Hunt, Beginning with Ourselves: In Practice, Theory, and Human Affairs, Brookline Books, 1987.
- [41] M. Cavanagh, "Students' experiences of active engagement through cooperative learning activities in lectures," *Active Learning in Higher Education*, vol. 12, no. 1, pp. 23–33, 2011.
- [42] A. Göğüş, "Active learning," in *Encyclopedia of the Sciences of Learning*, Seel and M. Norbert, Eds. Boston, MA: Springer-Verlag, 2012.
- [43] D. M. Vandiver and J. A. Walsh, "Assessing autonomous learning in research methods courses: Implementing the student-driven research project," *Active Learning in Higher Education*, vol. 11, no. 1, pp. 31–42, 2010.
- [44] J. Herrington, T. C. Reeves, and R. Oliver, "Authentic learning environments," *Handbook of Research on Educational Communications and Technology*, pp. 401–412, Springer, 2014.
- [45] C. C. Bonwell and J. A. Eison. (1991). Active Learning: Creating Excitement in the Classroom. AEHE-ERIC Higher Education Report No.1. ED340272. [Online]. Available: https://eric.ed.gov/?id=ED308201
- [46] G. Ertek, M. M. Tunç, E. Kurtaraner, and D. Kebude, "Insights into the efficiencies of on-shore wind turbines: A data-centric analysis," in *Proc. 2012 International Symposium on Innovations in Intelligent Systems and Applications*, 2012, pp. 1-7.
- [47] A. Demiriz, G. Ertek, T. Atan, and U. Kula, "Remining item associations: Methodology and a case study in apparel retailing," *Decision Support Systems*, vol. 52, no. 1, pp. 284–293, 2011.

- [48] G. Ertek, X. Chi, and A. N. Zhang, "A framework for mining RFID data from schedule-based systems," *IEEE Transactions on Systems*, *Man, and Cybernetics: Systems*, vol. 47, no. 11, pp. 2967–2984, 2016.
- [49] A. Emrouznejad and G-L. Yang, "A survey and analysis of the first 40 years of scholarly literature in DEA: 1978–2016," *Socio-Economic Planning Sciences*, vol. 61, pp. 4–8, 2018.
- [50] D. Lu, S. Asian, G. Ertek, and M. Sevinc, "Mind the perception gap: An integrative performance management framework for service supply chains," *International Journal of Physical Distribution & Logistics Management*, vol. 49, no. 1, pp. 33–51, 2019.

Copyright © 2020 by the authors. This is an open access article distributed under the Creative Commons Attribution License which permits unrestricted use, distribution, and reproduction in any medium, provided the original work is properly cited (CC BY 4.0).



Aytaç Göğüş is a professor of educational sciences at Istanbul Okan University, Turkey. She received a Ph.D. degree in instructional design, development and evaluation (IDD&E) at Syracuse University, USA in 2006. She received her first master's degree in mathematics from the Middle East Technical University in January 1999 and her second master's degree in assessment and evaluation area of IDD&E at Syracuse University in May 2001. She got the first thematics at Gazi University in June 1994 She has 5

position award in mathematics at Gazi University in June 1994. She has 5 years of teaching experiences in K-12 and 20 years of teaching experiences in higher education in both Turkey and the United States of America.

Professor Göğüş has eighteen journal articles published. She has a

published book "Teachers' Voice", fifteen book chapters, and more than thirty publications in conference proceedings. She published eleven different chapters related to educational psychology and learning theories in the Encyclopedia of the Sciences of Learning published by Springer. She also has another chapter in the Encyclopedia of Creativity, Invention, Innovation, and Entrepreneurship. Her research interest includes instructional design, teacher training, evaluation of mental models, assessment of learning in complex domains, and technology acceptance.



Gürdal Ertek is an associate professor at College of Business and Economics (CBE) at UAE University, UAE. Dr. Ertek received his Ph.D. from School of Industrial and Systems Engineering at Georgia Institute of Technology, Atlanta, GA, in 2001. Throughout his career, he served in educational and research organizations in Turkey (including 12 years at Sabanci University), USA, Singapore (A*Star SIMTECH), Kuwait, and UAE. He also served as an

on-site reviewer of 50+ industrial R&D project applications for Turkish National Science Foundation TÜBİTAK. Dr. Gürdal Ertek conducts active research and/or teaches in fields of data science, artificial intelligence, supply chain management, project management, and R&D management. He holds 15+ years of in-depth research, project and teaching experience in data analytics, as well as 25+ years of exposure to statistics and artificial intelligence (AI). His 50+ academic publications (http://ertekprojects.com) span over a range of fields, covering Business Administration, Management Science, Industrial Engineering, Computer Science, and Mechanical Engineering. His sectors of expertise/interest include information technology, logistics, manufacturing, retail, automotive, and wind energy.